

UMF Precision5

The UFM Precision5 units are suitable for assembly and joining applications with force-distance monitoring requiring small forces and high precision.



Assembly and Sensor Technology

Your partner in the field of assembly and testing technology

Gerhard Lechler founded the company PROMESS in 1977 as an engineering office in the field of technical measurement in Berlin. Initially, the company distributed handmade patented measuring bearings for tool condition monitoring before the electro-mechanical assembly press (UFM) with integrated NC control was born at the end of the 1980s. Right from the beginning it was the strength and the passion

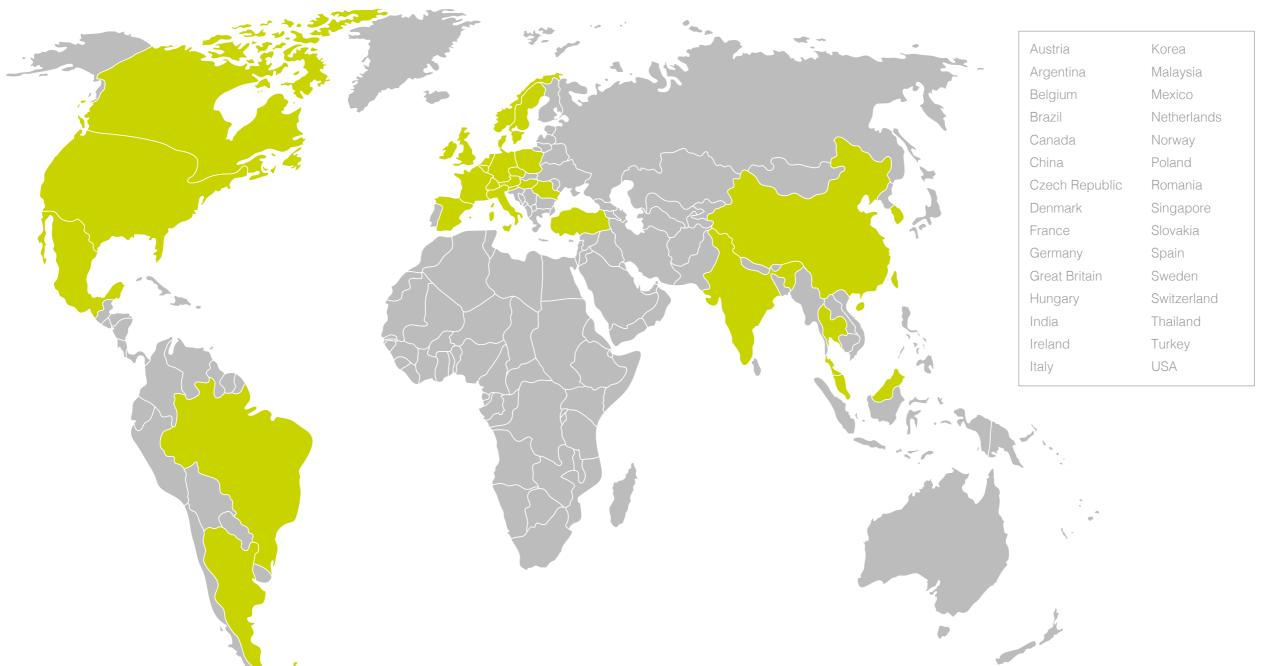
of Gerhard Lechler to develop technical solutions for his customers. And this has not changed until today. This passion has continued so that the core competence of PROMESS is still the development of complete technological systems for solving the individual and complex assembly and testing tasks and requirements of our customers.

From process development to preliminary testing, from initial installation to daily production, PROMESS offers holistic expertise from a single source. Our specialist teams have comprehensive knowledge of our products and offer prompt and effective advice worldwide.

Today PROMESS is one of the global leaders in the manufacturing of elec-

tro-mechanical assembly presses with the widest range of presses in this field. Currently, more than 15,000 presses are operating in heavy industrial applications.

In almost 30 countries all over the world our sales and service partners are looking forward to your enquiries and questions.





Because of its high accuracy, the press series

UFM Precision5 is well suited for applications in the
lower load range, requiring the highest precision.

The whole press concept is adapted to increase
the accuracy of the units. For many years, the

UFM Precision5 has been used successfully in
the field of medical technology, the watch industry,
the electronic industry and other industrial sectors.

Overview of Press Types

The units of the series UFM Precision5 can be configured differently: with or without holding brake and with piezo or strain gauge force transducer, except the 200 N unit which is equipped with a piezo force transducer by default. Additionally the following types are available:

Туре	Force (kN)	Stroke (mm)	Speed (mm/s)
1	0.2	60	250
2	1	100	400
3	1	200	300
4	3	200	250

Advantages

- Standard model includes absolute encoder that eliminates the need for referencing (except 200 N unit)
- Digital force measurement with 24 Bit resolution
- Multi range calibration for force input optional
- High repeatability
- High guiding accuracy of the press ram
- No rotation backlash of the press ram
- Sensor system can be easily extended using versatile PROMESS-Bus
- Utilization of window and envelope technology
- No PLC knowledge required
- Movement and monitoring as an integrated solution
- PLe for STO by default



Mechanics

high precision design. The non-rotating press ram runs in a precision guidance without any rotation backlash. The radial offset of the press ram is extremely small over the full stroke.

Also the force transducer is mounted

non-rotating at the press ram.

The UFM Precision5 series features a

The linear design of the press allows for high speeds due to the spindle, that motor. The integrated absolute encoder

Design basis for all mechanical parts: $F_{Nominal} = 2.5 \times C_{Dvn}$

This guarantees an extremely long life cycle (min. 12 million strokes on average for standard assembly processes)

Mechanical design:

- 1. AC servomotor with absolute encoder (except 200 N unit)
- 2. Direct drive
- 3. Steel housing
- 4. Non-rotating press ram with precision guidance
- 5. Piezo- or strain gauge force transducer
- 6. Tool holder

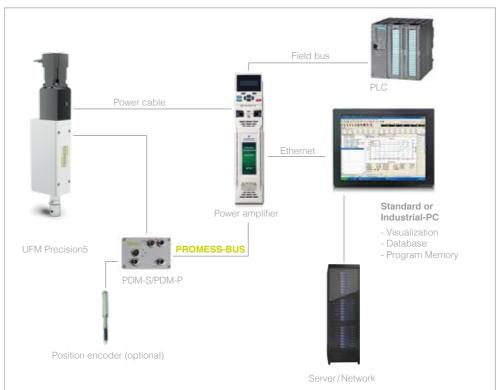
is directly driven by the aligned servo-(except 200 N unit) ensures precise positioning and eliminates the need for referencing at the start of a cycle. The robust design makes it well suited for long periods of use.

System Design

The mechanical system is controlled by a power amplifier with an integrated NC module. The internal RISC processor coordinates the assembly press and can be easily programmed and operated using a conventional PC/display.

The controller coordinates the mechanical motion of the press as well as monitoring the force and distance. The force-distance characteristic can be monitored using envelopes and/or window methods. The data can be edited

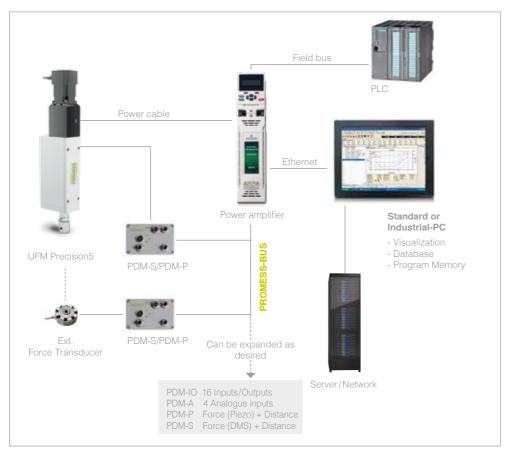
numerically and graphically so that each individual process can be easily monitored. The automatic learning function allows customers to eliminate the need for custom programming and simply learn the processing limits using a good part. Quality assurance data is stored using the database plugin and can be re-used at any time.






6 **PROMESS** UMF Precision5 **PROMESS** UMF Precision 5 7 The system utilizes a digital preamplifier. This transfers the force signal at a resolution of 24-bit. When the characteristics are calibrated, the assembly press achieves a system accuracy of 0.3 % from the final value.

The characteristic calibration process is comparable to a multispan calibration for 10 spans. The characteristic map is created automatically using the UFMR Calibrate plugin. The results are stored in a calibration report and can be printed out.



Extension/Options



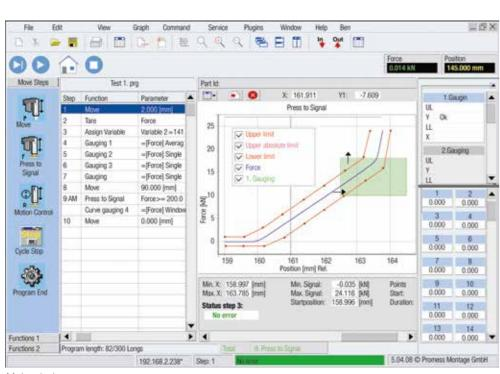
Line configuration

Software

As standard, the UFM Precision5 range of presses comes with the UFM V5.xx programming software. This software is intuitive to operate and does not require any PLC expertise. It can be used to create simple or advanced joining processes.

The integrated User Administration feature offers multiple permission levels and logging for process safety. The log documents who makes which changes to the program. Each user profile can be exported and then imported to another station. Thus it is possible to integrate a user administration system and also to connect the system to a higher-level permission system using the .Net interface or field bus (e.g., Euchner EKS system).

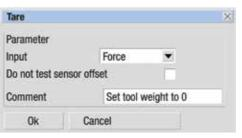
The transparent and concise program surface allows users to quickly create programs. The main window lists all programming steps together with their functions. The function screens can be opened successively to enter the process values. Thus the force, displacement, time, speed, acceleration and braking rate can be easily programmed for each step. Once the required input screens have been defined, the joining program is completed and the steps are processed automatically.



Main window



Entry screen Move



Entry screen Tare



Entry screen Press to Signal

Highlights for demanding applications:

Positioning on force slope:

Joining components until a

definite slope (increasing

force) or relatively once a

click point has been detected.

Controller module:

This module allows you to easily solve processes by controlling the process variables and maintaining constant signals, e.g., spinning operations with constant force controlling.

■ Measurement data system:

Measurement data can be captured relative to positions and force, but also relative to freely definable reference points (e.g., relative to achieving a specific threshold).

Bending compensation:

Not only customizable for separate systems, also for specific processes and components.



Trigger Technology by PROMESS

The triggers are "pulse points". Up to seven trigger points can be defined in order to react to processing events during movement.

These reactions can include:

- Smooth speeds
- Set the outputs in real time
- Change target parameters during movement
- Correct process tolerances during movement



Modern Database Structure

All process data including the curves can be stored in a database.

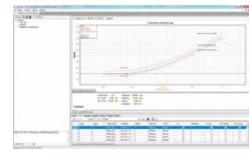
All common database formats such as Oracle, MS SQL and Access are supported. A separate database is created for each station. Programs can be stored and re-used at any time.

Since the program changes can be traced, this provides 100 % traceability throughout the entire production.

The database can be analyzed using the DB Viewer with its extensive querying and filtering options. Graphs can be superimposed on each other for comparisons and analyses.

Envelopes can be edited and reloaded into the press. The data can also be exported in Excel format at any time.

The standard models include the database software package and DB viewer.



DB Viewer

Software Highlights:

- Press to signal, press to force, press to an external signal (e.g., analogue or TTL signals)
- Force and speed can be programmed individually during the joining process
- Variables can be used to transmit setpoints, perform calculations using PLC and generate counters
- 100 % quality control using window and/or envelope methods
- 100 % process documentation using modern database structure
- 100 % process analysis using standardized interface to QS-STAT (optional), alternative to process data management software IPM (optional) can be expanded using .net interface
- Trigger function for demanding applications
- High controller accuracy

 (minimization of overshoot in control processes)
- Display of two graphs in one diagram
- Quick printout of a graph report (screenshot)

Scope of Delivery for Components:

- Universal Assembly press UFM Precision5
- Power amplifier incl. application module and UFM V5 firmware
- Digital preamplifier PDM-S respectively PDM-P
- Cable, field bus and more accessories on demand



PROMESS has developed extensive accessories for the UFM Precision5 range of presses that provide them with additional functionality. Together with our many years of expertise, we provide you with complete technologies for solving your own complex assembly and testing tasks.



Precision sensor

Technical Data

Item no.	Sensor / Accessory	Cable	Stroke	Resolution
3647	Precision sensor ST 1278	axial	12 mm, neutral position extended	+/- 0.001 mm
3640	Precision sensor ST 1278	radial	12 mm, neutral position extended	+/- 0.001 mm
4103003080	Precision sensor ST 1277	axial	12 mm, pneumatic retracted	+/- 0.001 mm
4103003078	Precision sensor ST 3078	axial	30 mm, neutral position extended	+/- 0.001 mm

Connecting cables have to be ordered separately.

Frames

PROMESS provides different frames on request.



Safety Box PSB

As an option to our assembly presses
UFM Precision5 we offer our PROMESS
Safety Box PSB as an alternative to the
integration in electrical cabinets. The
device features all safety and power
components for this purpose.

It can easily and quickly be connected by plug & play. All cables are pluggable. Due to the compact design, the PSB can be mounted next to the assembly press so that cable lengths can be reduced and wiring becomes unnecessary. By using the PSB your assembly press will be ready for production instantly.




Advantages

- No integration in electrical cabinets
- Reduction of cable lengths
- No wiring work
- No adaption of electrical diagrams
- Short connection time: plug & play
- PLe for STO by default
- Extention on SLS, SS1, SS2 possible
- IP Code 54
- Extremely compact design

Technical Data

UFM Precision5	1 kN	3 kN	
Item no.	PSB010G2		
Connection voltage	3 AC 380 V - 480 V, +/- 10 %, 48-65 Hz		
Connected load at 400 V	8.7	kVA	
Protection class	IP 54		
Weight	17 kg		
Recommended protection	IEC 20 A class gG		
Temperature range	0 °C +40 °C		
Power loss	368 W		
PC Interface	Ethernet		
Option PLC, fieldbus interface	Profibus, Profinet, EtherCAT (add. on request)		

System Design



System Design

Overview connections



Safety Module PSD

The PSD safety module is delivered tested and ready to install. It contains the power electronics and safety controller for the assembly press. It offers the following safety functionality:

STO in PLe in accordance with DIN ISO 13849-1; optional: SSx and SLS in PLd in accordance with DIN ISO 13849-1. The safety module eases and accelerates the installation procedure for the joining unit. The PSD is suitable for our UFM Precision5 units with and without brakes. As a prerequisite, it must be controlled using field bus.



PSD 010G1

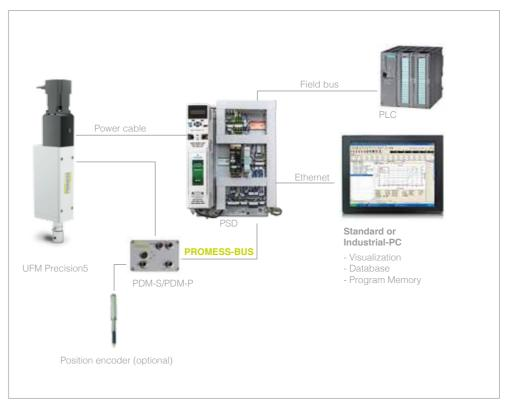
Advantages

- Short installation times
- No wiring necessary
- Completely inspected and tested
- EMC tested

Mounted Components

- AC servo amplifier with NC module
- EMC components, main power filter
- Safety controller: safety functionality
- STO in PLe in accordance with DIN ISO 13849-1; optional: SSx and SLS in PLd in accordance with ISO 13849-1
- Field bus interface (must be ordered separately)
- Set of cables (must be ordered separately)
- Required connectors (connected to pins): power supply
- 24-volt emergency stop circuit

System Design



System Design

Technical Data

UFM Precision5	Item no.	WxHxD (mm)	Supply - voltage	Fre- quency	Operating temperature range	Control voltage
200 N	23200500G2		230 VAC +/- 10 %, 1ph			04.1/
1 kN	23400250G2	354x475x300	380-480 VAC +/- 10 %, 3ph	50-60	5-40 °C	24 V +/- 10 %
3 KN	Z3400Z30GZ					

PROMESS Digital Modules PDM

PROMESS offers four different multifunction amplifiers PDM. The modules are digitally connected to the UFM control via the PROMESS-Bus. They feature the following charateristics:



PDM-S

Item no. 14650

Digital preamplifier for strain gauge force transducer, multi range calibration optional


Input Force Transducer		
Accuracy class	0.1 %	
Sensitivity	0.1 5 mV/V	
Analogue bandwith	10 kHz typ. (-3dB)	
Resolution A/D converter	24 bit	
Housing	Aluminium die-cast	
Protection class EN 60529	IP 40	
Dimensions LxBxH	125x80x57 mm (height without connectors)	
Input Encoder		
Tracks	A+, B+, A-, B-	
Level	Rectangle TTL 5V	
Counter	16 bit	



PDM-P

Item no. 14655 / 56

Digital preamplifier for piezo force transducer, multi range calibration optional





PDM-A

Item no. 14711

Four analogue inputs +/- 10 VDC



Analogue Inputs



PDM-IO

Item no. 14700

16 digital in- and outputs

Inputs	
Input protection	Electrically isolated
Output protection	Electrically isolated
Eingangsspannung	24 VDC
Ausgangsstrom	24 VDC
Case mounting	Cap rail
Protection class EN 60529	IP 40
Dimensions LyRyH	165×109×55 mm

Connector Sets

If a cable set is not ordered, a connector set will be required.

UFM Precision5	Item no.
200 N	750200PR
1 kN	753000PR
3 kN	753000PK

Cable Sets

The cable sets are available in lengths of 5*, 10, 15, and 20 m.

UFM Precision5	Item no.
200 N	750205PR*
1 kN	753005PR*
3 kN	755005PR

Field Busses:

PROMESS provides various field busses for communicating between the PLC and NC controller of the press.

UFM Precision5	Item no.
Profibus	3302005550
Profinet	3302005585
EtherCAT	3302005595
Ethernet IP	3302005590

Additional field busses on request.







Display and PC

As a programming unit for editing NC programs and for visualizing signals, PROMESS offers industrial and panel PCs as well as different displays.



Panel PC 15" Item no. 2601080230

- 15" Display
- Resistive touchscreen for production use
- Frontcase IP 65 rated
- Silent fanless operation no mobile parts
- Consumer and industrial interfaces
- 2x10/100/1000 mbps network-ports, integrated Wi-Fi (Intel 533AN)
- Flexible DC connection
- Audio amplifier with 2x2w speakers
- VESA 100 bracket for mounting

Industrial PC Item no. 2601002060

- Industrial PC for installation in control cabinets – multilingual
- Compact enclosure made of sheet steel, W*H*D = 140*230*257mm
- Interfaces: 2 x Ethernet RJ45,1 x RS232, 1 x RS-232/422/485serial,
- 2 x PS/2 for keyboard and mouse,2 x USB, 1xIrDA,
- Hard drive 100GB IDE 2.5" HDD,24h7d
- Windows Win7 ultimate MUI



Plugin

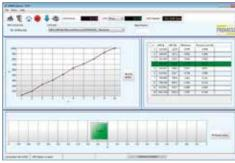
PROMESS offers a range of custom plugins for its powerful UFM V5.xx programming software. These can be connected to the software through the .net interface. This allows the software to be modified on a case-by-case basis and optimized for specific applications without having to update or change the firmware. The expanded database is also linked to the plugin.

Excerpt from the plugin library:

UFMR Calibrate


The UFMR Calibrate plugin was developed for calibrating force transducers in the joining modules.

The integrated range calibration of the digital PROMESS preamplifier PDM supports 2-point calibration as well as characteristic diagram calibration.



Calibration plugin

Calibration can be performed most simply using the PROMESS calibration set that contains a reference force transducer and the KT-V5 evaluation unit with display.



Calibration protoco

The KT-V5 is connected to the USB port of the computer and operated using the UFM in order to read in the values of the reference force. The characteristics of the reference force transducer are automatically detected by the integrated TED5 and written to a calibration log that can be exported in Excel format.

However, the calibration can also be performed using external calibration equipment. In this case, the base point values of the reference transducer are entered manually.



UFMR Barcode

The UFMR Barcode plugin can be used to change the program within the UFM software using a barcode scanner. While the program runs, the barcode scanner can be used, for instance, to transfer a Part ID using the UFM dialog function.

UFMR QDE

The UFMR QDE plugin
allows quality assurance
data to be exported to the QS-STAT
statistics software from Q-DAS
and supports process monitoring
and optimization. Measurement,
auxiliary and description data can
be exported from each joining
program as characteristic data.

UFMR IPM

The UFMR IPM plugin makes it possible to export process and measurement data to the IPM process data management from CSP and thus supports process monitoring and optimization.

URMR XML-Writer

PROMESS developed the XML
Writer plugin for exporting process,
measurement and graph data as well
as other variables. The XML files can
be subjected to further processing and
analyses.



URMR XML-Writer

Calibration & Maintenance

Avoid expensive repairs

Preventative maintenance is the simplest means of reducing costly standstills in production, increasing machine life and boosting productivity. Our services offer flexible maintenance for your plant with minimum downtime.



Our maintenance contract contains:

- 1 x annual maintenance checkup including following services:
 - Re-greasing of all lubricated areas
 - Transmission oil change when necessary
 - Inspection of mechanical and safety-relevant parts
 - Replacement of worn parts when necessary
 - Software update
 - Creation of machine status report and offer to eliminating any deficiencies or faults
 - Calibration of force transducer
 - Adjustment work
 - Issuing of calibration certification
- 12-month extension to guarantee following maintenance
- Express delivery with no additional charges
- 10 % discount on single parts
- 10 % discount on additional services and training

| Column | C

Calibration plugin

Calibration Set

Easily perform a quick calibration or test of the UFM joining unit in your machine using the PROMESS calibration set.

The process can be automated using the optionally available software.

On completion, a log file is created that can be exported to Microsoft Excel.

PROMESS Calibration Sets consist of:

- Reference transducer
- Evaluation unit for the reference transducer with display and USB port for connecting to a PC
- Factory calibration log (accreditation by DAKKS on request)
- PROMESS Software UFMR Calibrate (optional)
- Suitcase



Special Features:

- Simple operation
- Robust battery-driven display
- Industrial strength suitcase
- Nominal forces from 500 N to 200 kN
- With factory calibration certificates

Calibration Set	1 kN	5 kN
Item no.	5106	5107
Force transducer	KAM/1kN/0.2	KAM/5kN/0.2
Base plate	XKM 096	XKM 096
Diameter/height	Ø40 / 12	Ø40 / 12
Plug	XKC 041	XKC 041
Display	KT-V5	KT-V5
Factory calibration	XKW 221	XKW 221

Our Service Competence

PROMESS universal joining modules have been used for many years in heavy industrial applications. This is made possible through the solid quality of the products as well as our extensive, sustainable worldwide service. From process development to preliminary testing, from initial installation to daily production, PROMESS offers holistic product expertise from a single source and thus provides sustainably rapid service and competent consulting.



Our services include:

- Process development
- Preliminary testing
- Rental units
- Installation
- Extensive documentation
- Training
- Local and remote maintenance
- Calibration services
- Emergency repairs and spare part delivery
- Consignment warehouse
- Worldwide distribution and service network



Training

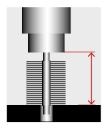
PROMESS has developed various training modules to simplify, as much as possible, the installation, operation, maintenance and handling of our joining



modules. The modules are based on core knowledge for introducing NC joining technologies that, after consultation, can be individually modified or adapted. Training can be held on site or at our premises and are performed by experienced and qualified training personnel.

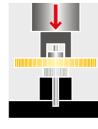



Our assembly presses UFM Precision5 are used in the medical sector, the electronic production, the watchmaking industry and other sectors of the micro technology since many years.



Precision Joining

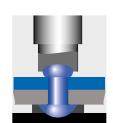
Precision joining < 0.002 mm, collision-free due to electronic bending compensation.





Join on Contact

Joining on contact with precise shutdown once absolute shoulder position has been reached.





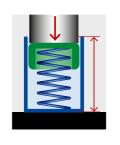
Riveting

Rivet press with programmable press force and control of power press.



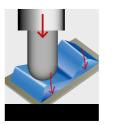
Stamping/Forming

Stamping and forming with detection of part height and relative forming distance.



Testing/Measuring

Logging of forcedistance data for multiple positions.



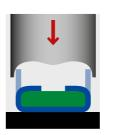
Surface Checks

Logging of force-distance data for multiple switch points.



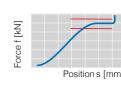
Press-fitting

Press-fitting with controlled force for relative displacement.



Bending

Monitored bending of straps, brackets etc. on safety components.

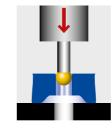


Clipping

Joining of plastic and medtech parts with monitoring of snapping force.

with quality assurance through monitored force.







PROMESS. For more efficiency.

www.promessmontage.de

PROMESS Gesellschaft für Montageund Prüfsysteme mbH

Nunsdorfer Ring 29 | D-12277 Berlin Fon +49 (0)30 / 62 88 72 - 0 Fax +49 (0)30 / 62 88 72 - 59 promess@promessmontage.de

